

POLICY BRIEF

The costs and benefits of Interventions to Improve Water Service Reliability in Blantyre Malawi

August 2021

KEY MESSAGES

- Blantyre has insufficient water to meet demand. The average daily demand of 140 million litres per day vastly outpaces the Blantyre Water Board's (BWB) maximum supply of 122 million litres per day. Taking into account 40% water losses prior to consumption, the shortfall between water supply and demand is more than 70 million litres per day. While there is a high level of access to formal water service, this shortfall contributes to unreliable and intermittent service provision. Unreliable water leads consumers to engage in costly coping strategies such as installing boreholes, storing water in buckets and reservoirs, travelling to the next nearest source, or in the case of industry and business, loss of output.
- The primary recommendation of the paper is to pursue a combination of two interventions: The development of a new water source from the Shire River and a roll out of the E-Madzi program (automated water kiosks) to Blantyre. The combined intervention yields 3.2 kwacha for every kwacha invested, higher than either intervention alone. However, the analysis shows that the BWB should wait until the new supply is fully implemented, and that a sufficient proportion goes to informal settlements, before considering any rollout of E-Madzis. The benefits of the e-Madzis investment are greater the more water that is supplied to kiosks, reducing wastage, water operating costs and waiting time.
- The paper confirms the economic rationale for pursuing the Blantyre Water Board's proposed development of a new water source from the Shire River, which will increase Blantyre's water supply by approximately 230 million litres per day sufficient to meet the city's needs until 2036. The intervention is costed at MWK 122,925 million in upfront investment and recurrent costs of MWK 17,865 million rising to MWK 33,708 million. The benefits of the new water supply would be substantial, equivalent to 0.6% of Malawi's GDP. Overall, for every kwacha invested, this intervention alone would yield 2.8 kwacha in benefits and rises to 3.2 if implemented along with E-Madzis.

Context

Despite the recent completion of the Likhubula water supply project, Blantyre is plagued by water shortages. The new infrastructure increased the Blantyre Water Board's (BWB's) capacity to 122 million L of water daily. However, this is still less than the estimated average demand of 140 million L per day. Additionally, large physical water losses mean that 40% of water supply is lost before it reaches the consumer, exacerbating the shortfall. As a result water is not available for 24 hours per day, and most residents (85%) utilize a secondary source of water when their main source of water is unavailable. On average, public taps, boreholes, and protected springs were only available for 12 h per day, due to limited opening hours and irregular supply, while drinking water from a private tap is available for 21 h per day.

Unreliable water imposes costs on water users. Consumers store water in their homes or are forced to travel to other water sources to meet their needs. Across Malawi around 16% of urban dwellers get their water from boreholes which are typically outside of the main water board's supply system, a phenomenon confirmed by the Blantyre Water Board. All of these coping strategies require extra costs, extra time or both. The largest burden of insufficient supply falls upon Blantyre residents living in informal settlements, who are mostly serviced from the city's water kiosks. Despite the fact residents in informal settlements make up around 60% of inhabitants in Blantyre, kiosks only provide 4% of supplied water.

In addition to these challenges, the BWB further struggles with revenue collection, inefficiencies in administration, indebtedness, and unaffordability of water.

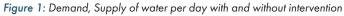
Intervention Component 1: Development of a new water source from the Shire River

Irregular water supply emerges as the BWB's biggest problem. With the supply of water evidently falling short of

demand, the BWB has plans to invest in a new water source from the Shire River. The plans include a water treatment plant, pumping stations, water tanks and pipelines to produce 230 million litres per day in 2023. This intervention is expected to directly address the interruptions in service owing to inadequate supply, and is one of the future projects identified by the Blantyre Water Board. However, the intervention is currently only 47% financed with a loan from India's Exim Bank (BWB, 2021).

For an upfront investment of MWK 122,925 million and recurrent costs of MWK 17,865 million rising to MWK 33,708 million, the new supply of 230 million L per day would likely be sufficient to meet demand in Blantyre until 2036, even after accounting for 40% physical losses.

The primary beneficiaries of the intervention would be residential consumers – both those living in informal and permanent housing



areas, who make up the largest portion of the present demand gap. Industrial, institutional and commercial customers would also have their water demands met. Benefits are primarily expressed in avoided coping costs which residential, institutional, and commercial customers would otherwise have to incur. The intervention would generate benefits worth MWK 44,770 million in 2023, the assumed first year of operations, rising to MWK 306,887 million by 2052.

Being the commercial center of Malawi, ensuring Blantyre has sufficient water is essential for both the city and the country's economic growth. As such, the benefits of this intervention alone are equivalent to 0.6% of projected GDP. The return-on-investment from the intervention by itself is 2.8, meaning that for every kwacha spent on the project, Blantyre receives 2.8 kwacha in economic benefits, and rises to 3.2 if combined with the E-Madzi intervention.

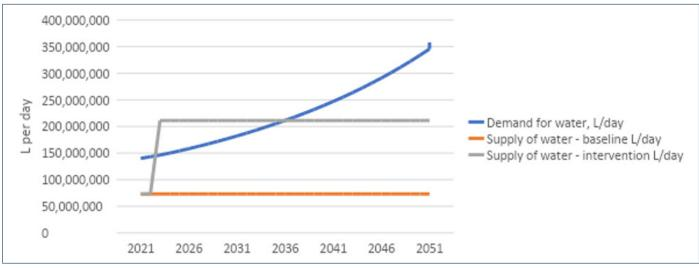
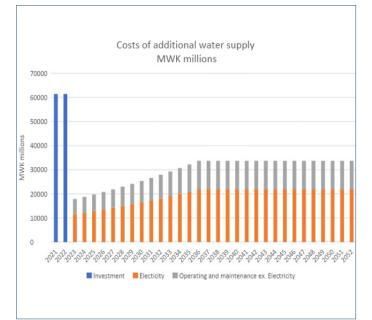
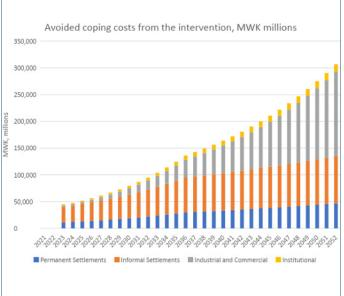


Figure 2:





Intervention Component 2: Roll-out of e-Madzi kiosks across Blantyre

The second intervention is the installation of E-Madzi kiosks across Blantyre, based on a pilot rolled out in Lilongwe. These E-Madzi kiosks are automated water dispensers that replace in-person kiosks while ensuring increased access to water and lowering water costs by 65%. With residents in informal settlements unable to pay for connection fees and water authorities unwilling to extend the piped network to environmentally sensitive areas, the water kiosks are considered critical to providing and maintaining water-supply to low-income areas, and are managed by the WUA.

The intervention proposed is to replace traditional (manual) water kiosks with e-Madzi kiosks across all 730 functional kiosks in Blantyre. The E-Madzi kiosks respond directly to the problems of NRW, inconsistent access, and unaffordability. Residents can also access water at any time, as the traditional kiosks were only open for a portion of the day when they can be staffed. Finally, the technology helps to reduce water wastage due to spillage and non-revenue water because the release of water is automated, accessible through a smart card. The costs of the intervention are MWK 3,357 million for the installation of the automated kiosks, program management and purchase of smart cards. Maintenance is estimated at MWK 163 million per year. Replacement of smart cards occurs every 5 years, while E-Madzis are replaced every 10 years. The benefits of the intervention are a reduction in water costs by 65% and a reduction in waiting time by 5 min per trip. There is also a reduction in congestion which reduces the spread of infectious disease, notably COVID-19, though this benefit was not quantified in the analysis.

The benefits are highly dependent on the amount of water that is supplied to the kiosks. If the new water supply intervention is not implemented, and the kiosks continue receiving only 4% of water, the benefits are only 1.5 times the costs of the E-Madzis. However, if the E-Madzis are rolled out after the water supply project is installed, then the benefits jump substantially and the return on investment for the combined intervention is 3.2.

An intervention with both increased water supply and E-Madzis has a higher return on investment than either intervention alone

While alone, these interventions generated positive returns on investment, in a scenario where both interventions are implemented simultaneously, the incremental BCR of both interventions jumps to 3.2, meaning that every kwacha invested yields 3.2 kwacha in benefits, indicating that the two interventions are synergistic. This is based on a thirty-year water supply project and E-madzis installed in 2022 and replaced in 2032 and 2042.

Intervention	BCR Rating	Costs MWK, millions	Benefits MWK, millions
Water Source Development from the Shire River & E-Madzi Rollout to Blantyre (together)	3.2 Fair (100% economic benefits)	Sum of cost figures below	Reduced coping costs from unreliable water: MWK 44,770 million in 2023, rising to MWK 306,887 million by 2052 Reduced costs of kiosk water: MWK 8,000 million every year Time savings from reduced queuing: MWK 12,630 million initially rising with income growth
New Water Source Development from the Shire River (alone)	2.8 Fair (100% economic benefits)	Upfront cost: MWK 122,925 million in upfront investment Operating and electricity cost: MWK 17,865 million in 2023 rising to MWK 33,708 million in 2052	Reduced coping costs from unreliable water: MWK 44,770 million in 2023, rising to MWK 306,887 million by 2052
E-Madzi Rollout (alone)	1.5 Fair (100% economic benefits)	E-madzis: MWK 3,290 million replaced every 10 years Smart cards: MWK 67 million replaced every 5 years Maintenance: MWK 163 million every year	Reduced costs of kiosk water: MWK 521 million every year Time savings from reduced queuing: MWK 418 million initially rising with income growth

SUMMARY TABLE

Note: BCRs are based on costs and benefits discounted at 8% (see accompanying technical report). BCR ratings are determined on the following scale **Excellent**, BCR > 15; Good, BCR 5-15; Fair, BCR 1-5; Roor, BCR < 100 This traffic light scale was developed by an Eminent Panel including several Nobel Laureate economists for a previous Copenhagen Consensus project that assessed the Sustainable Development Goals.

Malawi Priorities: Background

Malawi Priorities is a research-based collaborative project implemented by the National Planning Commission (NPC) with technical assistance from the African Institute for Development Policy (AFIDEP), and the Copenhagen Consensus Center (CCC) to identify and promote the most effective interventions that address Malawi's development challenges and support the attainment of its development aspirations. The project seeks to provide the government with a systematic process to help prioritize the most effective policy solutions so as to maximize social, environmental and economic benefits on every kwacha invested. Cost-benefit analysis is the primary analytical tool adopted by the project. Cost-benefit analysis will be applied to 20-30 research questions of national importance. Research will take place over the course of 2020 and 2021.

Research questions were drawn from the NPC's existing research agenda, developed in September 2019 after extensive consultation with academics, think tanks, the private sector and government. This sub-set was then augmented, based on input from NPC, an Academic Advisory Group (AAG) of leading scholars within Malawi, and existing literature, particularly previous cost-benefit analyses conducted by the Copenhagen Consensus Center. The research agenda was validated and prioritized by a Reference Group of 25 prominent, senior stakeholders. The selection of interventions was informed by numerous consultations across the Malawian policy space, and one academic and two sector experts provide peer review on all analyses.

Cost-benefit analyses in Malawi Priorities consider the social, economic and environmental impacts that accrue to all of Malawian society. This represents a wider scope than financial cost-benefit analysis, which considers only the flow of money, or private cost-benefit analysis, which considers the perspective of only one party. All benefit-cost ratios (BCRs) reported within the Malawi Priorities project are comparable.

The cost-benefit analysis considered in the project is premised on an injection of new money available to decision makers, that can be spent on expanding existing programs (e.g. new beneficiaries, additional program features) or implementing new programs. Results should not be interpreted as reflections on past efforts or the benefits of reallocating existing funds.

Inquiries about the research should be directed to Salim Mapila at smapila@npc.mw.





